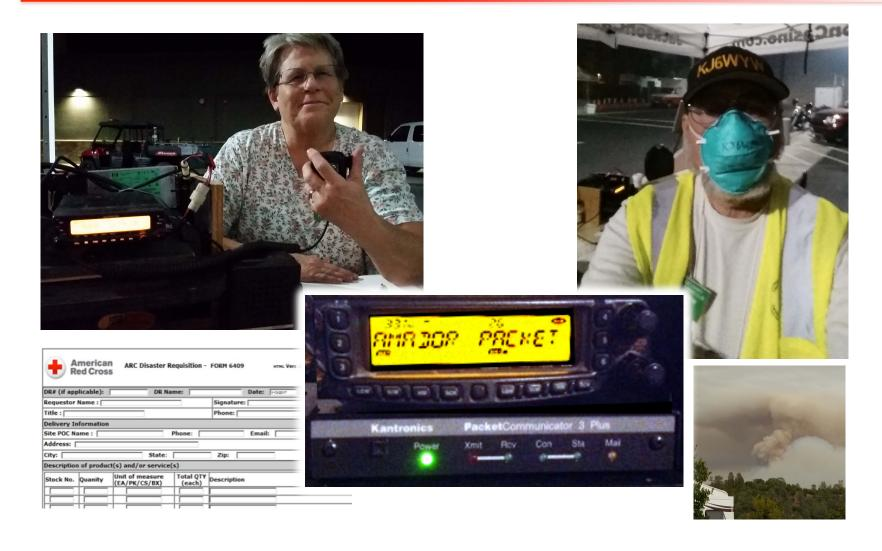




Supporting Red Cross Communications







Overview of Red Cross Response

When a disaster occurs and the Red Cross is activated, many people become involved in a short time.

- Disaster Action Teams
- Shelter & management teams
- Logistics
- Communications





Types of communications

Amateur Radio is an important communications component:

- Ham Radio, by carrying both voice and data traffic, can help keep the wheels of the Red Cross disaster response, and later recovery effort, moving:
- Voice for short message traffic between shelters, Disaster
 Assessment Teams, and Emergency Response Vehicles (ERVs)
 and Disaster Operations
- Preferred: Data for all message traffic >25-50 using a Red Cross form





Voice Communications

Voice radio is great for short messages



Lengthy messages - not so great...





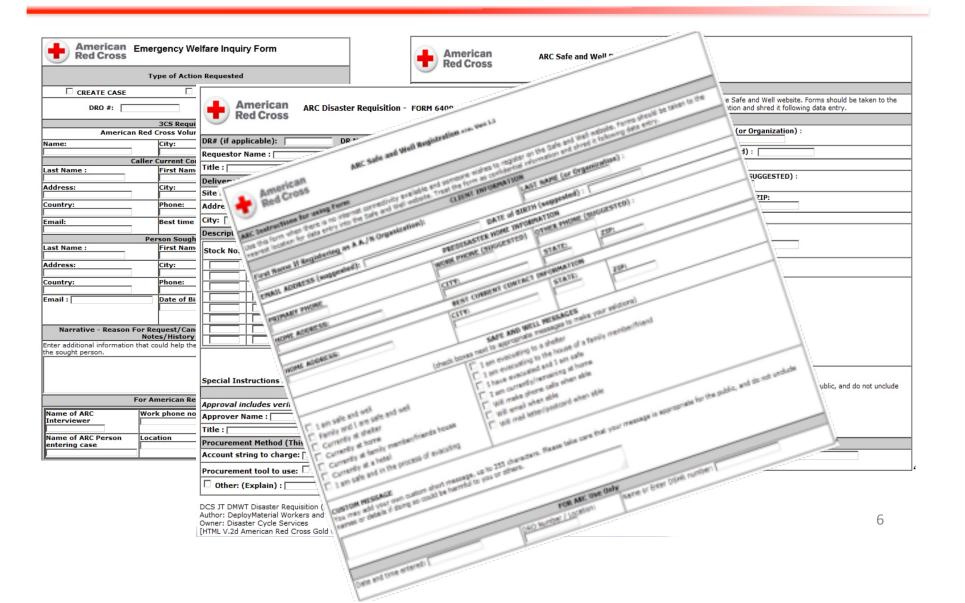
Digital data — a solution

- Lengthy, complex messages are difficult to send by voice.
- Packet radio is ideal for sending complex messages
 - passing lists of materials, addresses, instructions, or complex words (i.e. pharmaceuticals or chemicals)
 You would not want to mistake;
 Hydrogen Sulphide (a gas) with
 Hydrogen Sulfate (an acid)
- Packet error checking insures that messages are sent error-free





Red Cross would like to use ARC forms







Forms... but what format?

Not all digital communications programs support forms

- Programs such as Outpost don't have a wide variety of forms.. yet (but they may be coming)
- Winlink Express has forms and you can create your own custom forms

BUT

- Forms are often program specific.
- A Winlink form can't be sent to outpost or visa versa.





Sending Digital forms- a solution

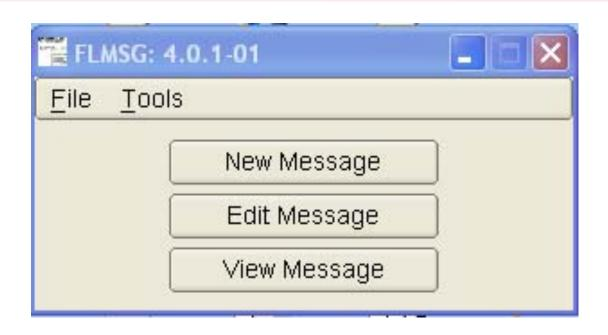
Jim Piper, N6MED, Amateur Radio Liaison to the Red Cross believes the FLmsg can be a solution

- Jim contacted David, W1HKJ, developer of Flmsg and asked for a version of Flmsg that would be easy for Red Cross workers to use to complete forms.
- The latest version of FLmsg supports a simple interface for non-radio operators





Flmsg – Simple interface for Red Cross







Advantages of FLmsg for Red Cross


- Red Cross works can fill out forms on their computer and pass the traffic via a thumb drive
- Custom forms can be developed specifically for Red Cross's needs
- Flmsg forms can be sent via a variety of ways:
 Including Outpost, Winlink Express, Fldigi,





Workflow with Red Cross

Red Cross fills out form



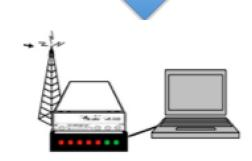


Save to thumb drive









Radio Operator sends file





A Sample Form Filled in

American Red Cross ARC 213 General Message HTML Vers 1.1					
DR #: Incident Name: just a test		Message #: 1			
Precedence: Routine * Do NOT use this form	for an Emergency n	iessage!			
To (Name/Position: Ken K6WLS					
From (Name/Position): Greg KG6SJT					
Subject: a test file via Outpost	Date:	Time:			
Original Message:					
HI Ken, When you get this packet file, open the message and save to disk. You can then go to Flmsg and open the file.					
Approved by: GReg	Position/Title: SE				
Reply:					ls.
Replied By (Names /Position):					
Replied Date &Time:					
ICS 213 General Message Form adapted For American	Red Cross				Version 1.1 01/18/2017





Data to be sent via radio

- CUSTOM FORM,ARC-213 V1.1 01.18.17.html
- dr_nbr,
- inc_name,just a test
- msg_nbr,1
- to_name,Ken K6WLS
- fm_name,Greg KG6SJT
- subj,a test file via Outpost
- DATE,
- TIME,
- apvd_by,GReg
- apvr_pos,SEC
- rply_by,
- rply dtm,
- msg,HI Ken, When you get this packet file, open the message and save to disk. You can then go to Flmsg and open the file.
- reply,
- prec,Routine





Red Cross Forms

- Red Cross follows the ICS disaster management model, including ICS forms, though modified specifically for Red Cross purposes.
- ICS imperative for a consistent form and function for "One Red Cross"
- Especially important as responders come from all across the country





Available Red Cross forms

- ARC ICS 213 Form
- ARC 6409 Disaster
- ARC Requisition Form
- ARC Emergency Welfare Inquiry
- ARC Safe & Well Registration Form
- ARC Unaccompanied Minor Separated Child Report





Red Cross Forms

- ARC IC 213 presently approved for the ARC Gold Country Region (HTML templates available as files on Red Cross laptops and in printed form with shelter kits).
- ARC 6409 Disaster Requisition
- Other ICS form templates "works in progress"
- Completed templates saved as an flmsg object file in a size that facilitates efficient transfer over a data link, regardless whether AX.25 packet, WinLink/RMS Express, or other data transfer mode of radio





Red Cross ICS 213 Form

ARC 213 General Message				
DR #: Incide	ent Name:		Message #:	
Precedence: Routine	Do NOT use thi	is form for an Emer	gency message	!
To (Name/Position:				
From (Name/Position):				
Subject:		Date:	Time:	
Original Message:				
				.::
Approved by:		Position/Title:		
Reply:				.::
Replied By (Names /Pos	sition):			
Replied Date &Time:				
ICS 213 General Messa	age Form adapted Fo	or American Red Cro	SS	Version 1.0 12/14/2016





Red Cross
6409 Disaster
Requisition
Form

American Red Cross ARC Disaster Requisition	on - FORM 6409 нтм. Vers .2d3				
DR# (if applicable): DR Name:	Date: 1-13-2017 Requisition #:				
Requestor Name :	Signature:				
Title :	Phone:				
Delivery Information					
Site POC Name : Phone:	Email:				
Address:					
City: State:	Zip:				
Description of product(s) and/or service(s)					
Stock No. Quanity Unit of measure (EA/PK/CS/BX) Total Q (each	(TY Description [Date needed			
Special Instructions:					
The following informa	ation must be filled in by the APPROVER ONLY:				
Approval includes verification of need; need consis					
prover Name : Signature:					
Title :	Phone:				
Procurement Method (This section is optional):					
Account string to charge:					
Procurement tool to use: Donation ReQuest Concur Invoice P-card Transfer Loan					
Other: (Explain):					

DCS JT DMWT Disaster Requisition (F609) V.2.0 2015.02.13 Author: DeployMaterial Workers and Technology Process Owner: Disaster Cycle Services

[HTML V.2d American Red Cross Gold Country Region 2016.12.18]





Red Cross
Safe & Well
Registration
Form

American Red Cross ARC Safe and Well Registration HTML Vers 1.1				
ARC Instructions for using Form				
Use this form when there is no internet connectivity av nearest location for data entry into the Safe and Well w				
	CLIENT INFORMATION	ON		
First Name If Registering as A A./N Organization):		LAST NAME (or Organization) :		
EMAIL ADDRESS (suggested):	DATE of BIF	RTH (suggested)	:	
	PREDISASTER HOME INFO	RMATION		
PRIMARY PHONE	WORK PHONE (SUGGESTED)	OTHER PHONE (SUGGESTED) :		
HOME ADDRESS:	CITY:	STATE:	ZIP:	
	BEST CURRENT CONTACT INF	FORMATION		
HOME ADDRESS:	CITY:	STATE:	ZIP:	
(check bo	SAFE AND WELL MESS. xes next to appropriate messages		tions)	
☐ I am safe and well ☐ Family and I are safe and well ☐ Currently at shelter ☐ Currently at home ☐ Currently at family member/friends house ☐ Currently at a hotel ☐ I am safe and in the process of evacuting	☐ I am evacuating to a shelter ☐ I am evacuating to the house of a family member/friend ☐ I have evacuated and I am safe ☐ I am currently/remaining at home ☐ Will make phone calls when able ☐ Will email when able ☐ Will mail letter/postcard when able			
CUSTOM MESSAGE You may add your own custom short message, up to 255 characters. Please take care that your message is appropriate for the public, and do not unclude names or details if doing so could be harmful to you or others.				
FOR ARC Use Only				
Date and time entered:	DRO Number / Location:	Name or Enter DS	HR number:	






Emergency Welfare Inquiry

American Emergency Welfare Inquiry Form				
Type of Action Requested				
CREATE CASE	☐ CANCE	L CASE (detail re	ason in narrative)	
DRO #:				
	3CS Required Fig			
American	Red Cross Volunteer C	ontact Informat	tion	
Name:	City:	State	Zip Code	
C=	ller Current Contact I	nformation		
Last Name :	First Name:	mormation	Initial	
Last Name .	Thist Name.		Illitiai	
Address:	City:	State	Zip Code	
Country:	Phone:	Phone: Alternate P		
Email:	Best time to Contact :			
	Person Sought Infor	mation		
Last Name :	First Name:	mation	Initial	
	se manne.			
Address:	City:	State	Zip Code	
Country:	Phone:	Alternate P	hone:	
Email :	Date of Birth :		Relationship to Caller:	
 Narrative - Reason For Request/Cancellation - to be Documented in Case Notes/History Section In 3Cs				
Enter additional information that could help the Safe and Well Information Field Team locate the sought person.				
.::				
For American Red Cross Use Only				
Name of ARC Interviewer	Work phone no.	Cell phone no.	Date	
Name of ARC Person	Location	3CS Case no.	Date	
entering case				



Unaccompanied Minor-Separated Child Report







Obtaining FLmsg & ARC forms

Go to www.sacvalleyares.org

Under the Training Tab there is a link to:

Training: Sending Messages digitaly with FLmsg

- FLMsg 4 files, 1 directories, 690 KB total.
 - Red Cross Templates and Flmsg guides 3 files, 379 KB total.
 - Installation and use of Red Cross Forms by K6TM Nevada County EC.pdf
 - Red_Cross_flmsg_installation_01-18-16.pdf
 - Using_The_Red_Cross_Message_Utility.pdf
 - ARC Disaster Message Traffic and flmsg.pdf
 - Dowload Red Cross Templates for FLMsq
 - FLMsq Download web site
 - HRN Interview with Jim Piper N6ME Red Cross in Depth





Where to go next...

Obtain Flmsg and the templates and start practicing!

Become familiar with the program and the templates. We may need to use them.

Greg Kruckewitt KG6SJT

kg6sjt@gmail.com

530-219-0611